

London Boroughs Consolidation Centre

A Public Sector Perspective on Consolidation.

Kevin Churchill – Head of Procurement London Borough of Camden

















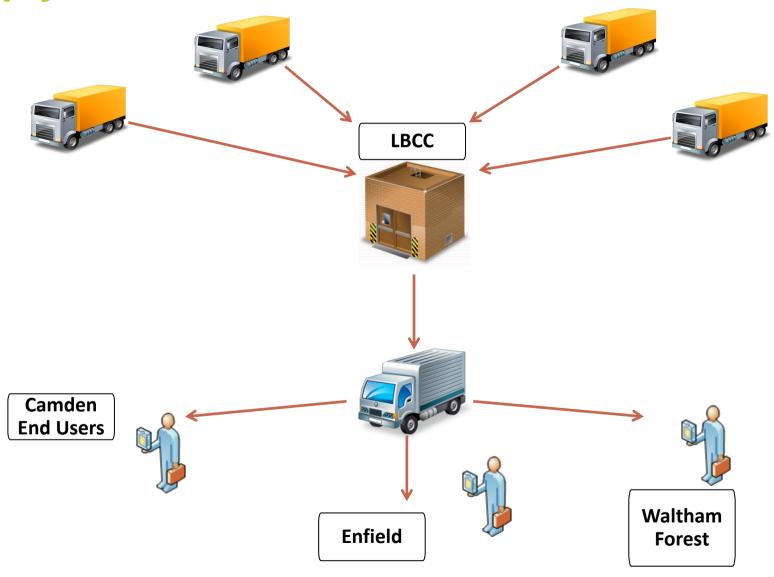


What is the Consolidation Centre

- A new method of doing Last Mile deliveries in London.
- Managing many deliveries into a few deliveries.
- LBCC opened on 13th January 2014 for 9 months. Now extended to April 2015.
- Started with 4 supplier partners, 2 product lines stationery and cleaning products. £1m of business per annum across 3 Boroughs.
- Now up to 41 suppliers that have used the CC.



Supply Chain Model



The Infrastructure

Operating Facility

- ► Handled 30,400 cartons so far, in 5627 orders
- Ideally located just off the North Circular Rd
- > 2,000sq ft warehouse space room for expansion
- Suppliers deliver into the LBCC between 0630-1800hrs
- > 5-20min turnaround time for suppliers' vehicles
- Goods are delivered to Camden & Waltham Forest buildings x3 days p/wk, Enfield x2

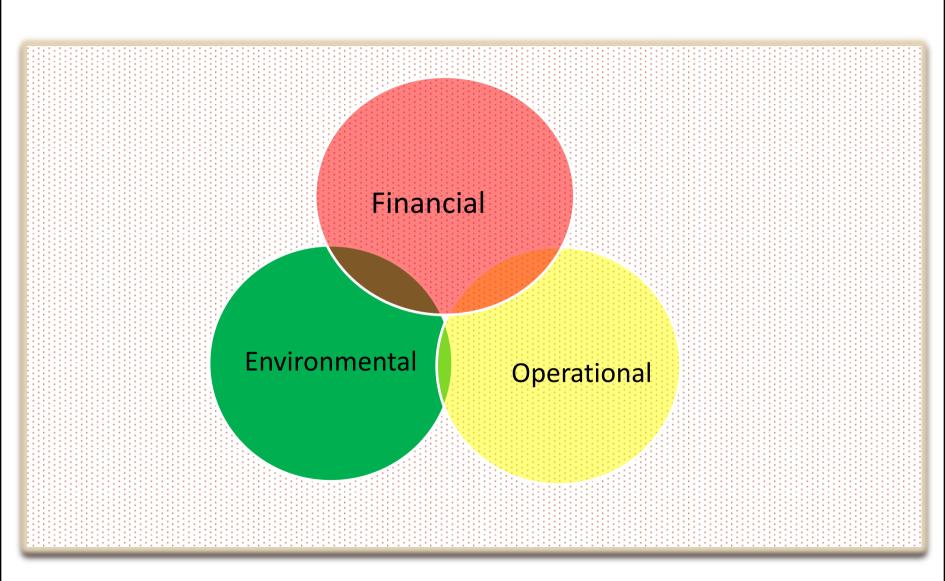


Vehicles

- Two 7.5t Euro 5 emissions standard
- 2 vehicles in use Mon-Fri
- Deliveries occur between 0930 -1600
- Serves 300 council building across 3 London Boroughs.
- 143km2 area covered, 10% of London
- DHL fully meets the requirements for the FORS and WRRR



Why Consolidate? The benefits are...



Financial Benefits

Supply Chain
Savings

- Discounts from suppliers for reduced logistics
- In range of 3%-7% could be possible

Income Generation

- Selling the consolidation service to other customers
- Pay as you Go/Annual Subscription Fee based on volume
- Partners to share the operational costs and commit for 3 years +

Bulk Purchase Discounts • Some suppliers already offer a small discount (2%). Example quote received for printer paper suggests a 17% discount vs current prices

Charging Options

• Added value services. E.g. Storage (£3.50 p/pallet p/wk) & Delivery charges (£20 per pallet, or £15 per roll cage).

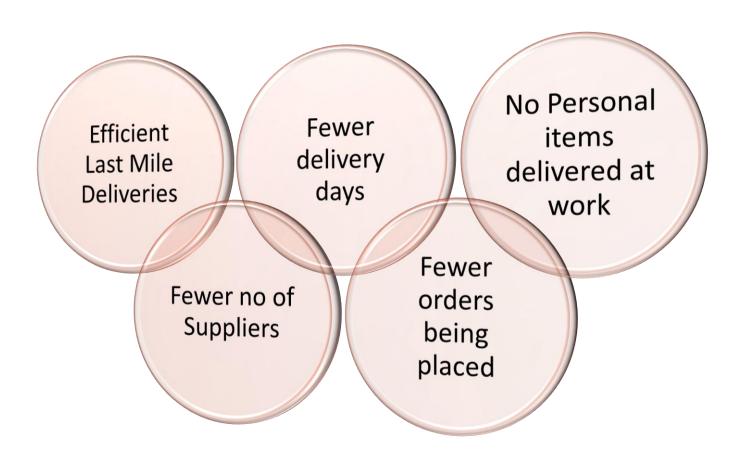
Environmental Benefits Achieved

	Averages				
Summary Emissions Reduction	No of Veh Trips	KM	CO2 (g)	NOX (g)	PM (g)
Pre-trial Supply Chain Model (Jun13)	64	3139	1650	844	66
Forecast Trial LBCC Supply Chain Model -	26	987	612	233	6
Actual LBCC Supply Chain (Jun14)	35	1720	966	413	21
			T		I
Forecast % Reduction LBCC	59%	69%	63%	72%	90%
Actual % Reduction LBCC	46%	45%	41%	51%	69%

[✓] Vehicle utilisation running at over 70% vs the national freight average of 60%

[✓] Vehicles are running with cargo 85% of the time vs national freight average of 70%

Operational Benefits



Behavioural Change seen.

Procurement Staff

Procurement Policy led. Change tender documents to understand delivery options and prices for reduced logistics

Ordering Staff

Think more carefully about stock levels and ordering. Need to get used to a reduced service offering. 30% of ordering staff have changed their ordering behaviour. 87% of staff surveyed said they would like fewer deliveries.

Facilities Staff

Support changes in process with regards to receiving goods. 200+ plus personal deliveries into main council buildings per month stopped.

Suppliers

Be prepared to offer more delivery options. LCSG framework tender docs amended to reflect the new supply chain arrangements.

Logistics Companies

Support local & regional transport strategies



Learning so far.

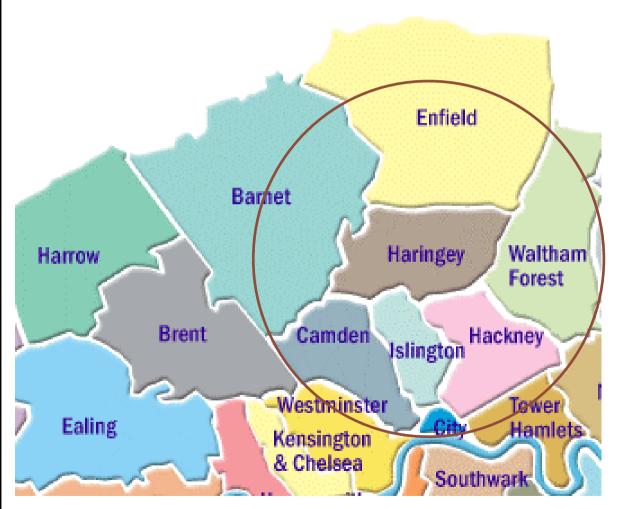
- Consolidation must Save or at least Break-Even, (ideally generate Income).
- Savings expected to come from primarily Delivery Time savings by suppliers.
- Wider opportunities exist for Savings.
- Environmental benefits have been demonstrated.
- Consolidation model likely to have a greater overall positive impact than converting existing fleet to zero emissions.
- Positive customer experience of consolidation. Now 1 delivery per day, not 20.
- Consolidation model should be procurement policy-led and in tender documents.
- Staff behaviour change is critically important to grow understanding & for behaviour change to stick.
- 'Logistics' does not have a strong presence with local government compared to procurement.
- Collaboration with other Partners is working very well.



Next Steps & Key Timeline

Finalising Business Case Sept Present business case to Camden & Borough partner Oct senior management Nov Onboard partners & finalise specification Procurement exercise to select a long term logistics Dec partner Mobilisation with partner Boroughs, suppliers & Jan/ appointed logistics contractor Mar **April** Launch of long term consolidation centre scheme

Onboarding Partners



LB Partners

Enfield & Waltham Forest

Recruit neighbours: Islington, Westminster, City.

<u>Fill</u> the gaps in between e.g. Haringey, Hackney, Barnet

BIDS

Within Camden & any partner Borough

Other Organisations

eg TfL, universities, hospitals.

Private Sector

Eg Pancras Sq development, suppliers other customers

Other Projects

Enable other schemes to link in with the CC.

■ NWE

SUPPORTED BY

MAYOR OF LONDON



Thank you.

Comments/Questions.





SUPPORTED BY

MAYOR OF LONDON



Contact Details

- Kevin Churchill
- Head of Procurement London Borough of Camden
- T: + 44 (0) 207 974 4342
- E: kevin.churchill@camden.gov.uk
- W: <u>www.lamiloproject.eu/</u>
- Nigel Symonds
- London Borough Consolidation Centre Project Manager
- London Borough of Camden / Green Lane Logistics
- T: +44 (0) 7967 506614
- E: <u>nigel.symonds@camden.gov.uk</u>



